### **Literary Elements: PLOT**

# **STORY FOR PLOT:**

[add these titles at the bottom of your graphic organizer under "The Bear Boy"]

# Day & Night

as well as

# for the birds

## Literary Elements: PLOT -- Guided Practice

# You will be using your PLOT DIAGRAMMING skills today!



**BUT FIRST,** click on the following link and enjoy this *PIXAR* short film entitled <u>Day & Night</u>. Make sure you are paying close attention to the characters, their actions, and events.

https://www.youtube.com/watch?v=XpCHrlahnOw

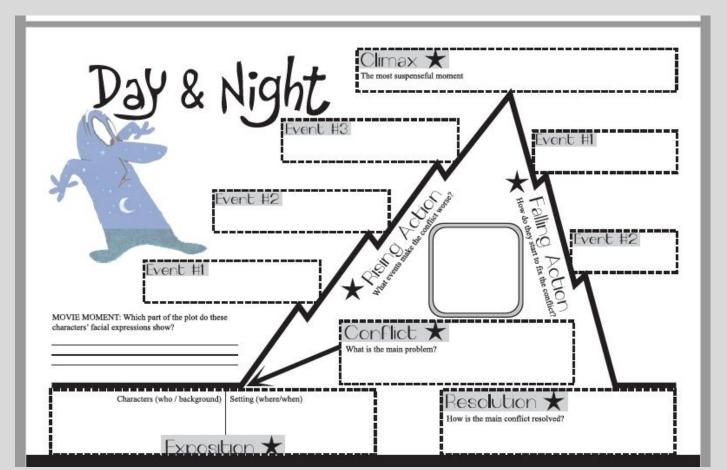
## Literary Elements: PLOT -- Guided Practice

Choice 1 -- you EITHER need to recreate the *PLOT DIAGRAM* I have on the next slide on loose-leaf paper using either a pencil, a blue pen, or a black pen,

# OR

Choice 2 -- you can go to today's blog post where you will find a copy that you can print out on which to record your answers. https://podcasts.shelbyed.k12.al.us/lgingras/

# Literary Elements: PLOT -- Guided Practice



#### Again.....

Choice 1 -- you EITHER need to recreate the *PLOT DIAGRAM* you see here on your own sheet of loose-leaf paper using either a pencil, a blue pen, or a black pen (and **yes**, a more simplistic version will do),

#### <u>OR</u>

Choice 2 -- you can go to today's blog post where you will find a copy that you can print out on which to record your answers.

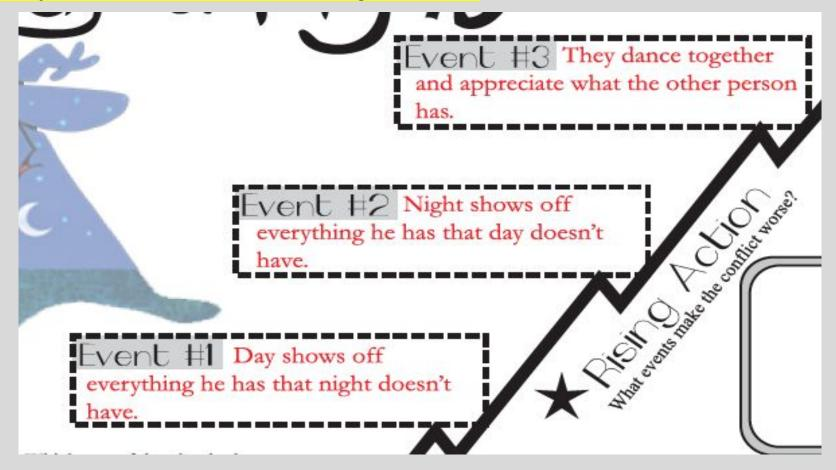
MOVIE MOMENT: Which part of the plot do these characters' facial expressions show?

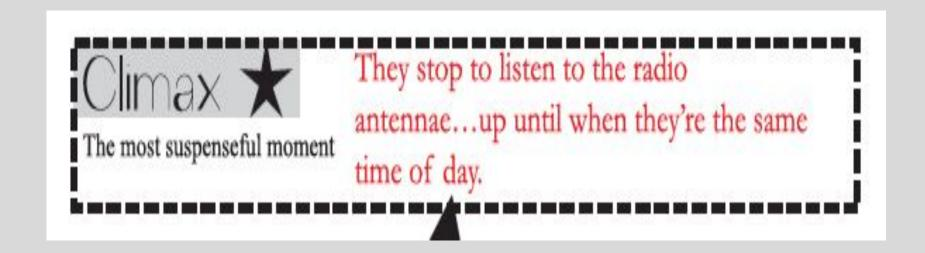
ANSWER: The exposition when they learn about each other, and the conflict when their jealousy begins.



Characters (who / background)
Two see-through people: one has
daytime inside him, one has nighttime inside him.

Setting (where/when)
Moves between the countryside
and city. Set in modern-day
because of cities.









# Day & Night

Climax 🛨 The most suspenseful moment

They stop to listen to the radio antennae...up until when they're the same time of day.

Event #3 They dance together and appreciate what the other person has.

Event #1 Day gets to enjoy all of night's pleasures.

Event #2 Night shows off everything he has that day doesn't have.

Event #1 Day shows off everything he has that night doesn't

MOVIE MOMENT: Which part of the plot do these characters' facial expressions show?

ANSWER: The exposition when they learn about each other, and the conflict when their jealousy begins.

Event #2 Night gets to enjoy all of day's pleasures.

Conflict 🛨

What is the main problem? jealous.

They're not happy w/ their time of day & are

Characters (who / background)

Two see-through people: one has daytime inside him, one has nighttime inside him.

Setting (where/when)

Moves between the countryside and city. Set in modern-day because of cities.

Resolution

They become satisfied & not

How is the main conflict resolved? jealous anymore.

# Literary Elements: PLOT -- HOMEWORK

## *It's YOUR TURN!!!*

- 1. You will be watching another PIXAR short film entitled for the birds.
- 2. Make sure you are paying close attention to the characters, their actions, and events.....
- .....BECAUSE you will be creating your PLOT DIAGRAM based on what happens in the story.
- 4. Here's the link:
  <a href="https://www.youtube.com/watch?v=nYT">https://www.youtube.com/watch?v=nYT</a>
  <a href="ricn4rig">rlcn4rig</a>



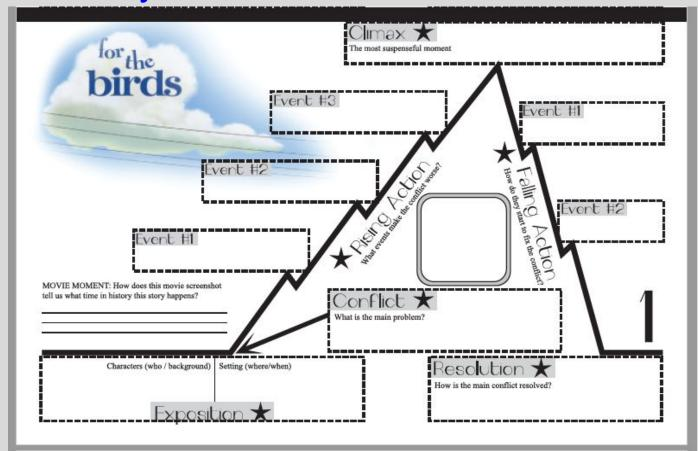
# Literary Elements: PLOT -- HOMEWORK

Choice 1 -- you EITHER need to recreate the *PLOT DIAGRAM* I have on the next slide on loose-leaf paper using either a pencil, a blue pen, or a black pen,

# OR

Choice 2 -- you can go to today's blog post where you will find a copy that you can print out on which to record your answers. <a href="https://podcasts.shelbyed.k12.al.us/lgingras/">https://podcasts.shelbyed.k12.al.us/lgingras/</a>

# Literary Elements: PLOT -- HOMEWORK



#### Again.....

Choice 1 -- you EITHER need to recreate the *PLOT DIAGRAM* you see here on your own sheet of loose-leaf paper using either a pencil, a blue pen, or a black pen (and **yes**, a more simplistic version will do),

#### <u>OR</u>

Choice 2 -- you can go to today's blog post where you will find a copy that you can print out on which to record your answers.

**Literary Elements: PLOT** 

#### **HOMEWORK**

Before I see you again, complete the PLOT DIAGRAM for the short film <u>for the birds</u>. I will collect this assignment from you the next time we meet for class. Use the Guided Practice example regarding <u>Day & Night</u> to help you as needed. GOOD LUCK!!!

#### **Literary Elements: PLOT**

If you have.....

- recorded today's Pixar's short film titles on your LITERARY ELEMENTS
   PLOT graphic organizer;
- 2. watched Day & Night;
- completed the Guided Practice on <u>Day & Night</u>;
- 4. watched for the birds;
- 5. completed your homework assignment based for the birds.

....THEN YOU ARE **DONE** FOR TODAY --- WED., SEPT. 8th